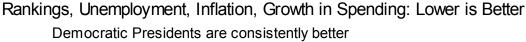
Democrats are Responsible for:

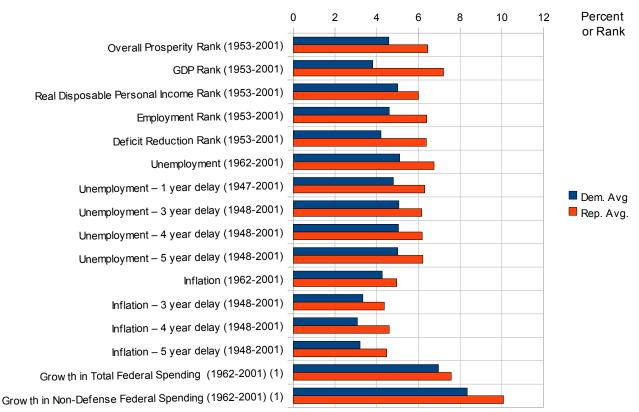
- Better Economies
- Slower Growth of Federal Government
 - Better overall Prosperity

JUST LOOK AT THE DATA

Study periods include at least 20 years of each party at the helm. Studies by Forbes.com, LA Times, and other analysts Source data: Budgets, Governmental Statistics (BLS, etc.) (See VoteRayLutz.com for all the details!)

PART 1: Prosperity Ranks (by Forbes.com), Unemployment, Inflation, growth in federal spending ... ALL AVG LOWER under Democratic Administrations

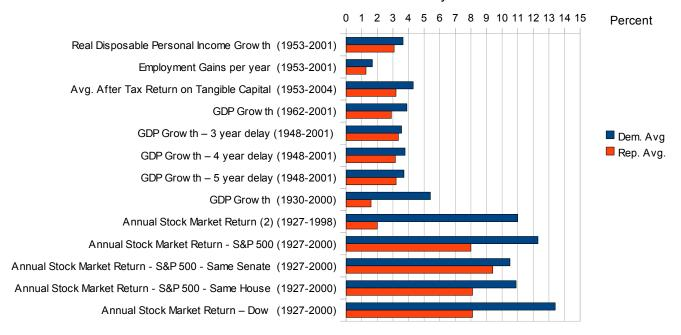




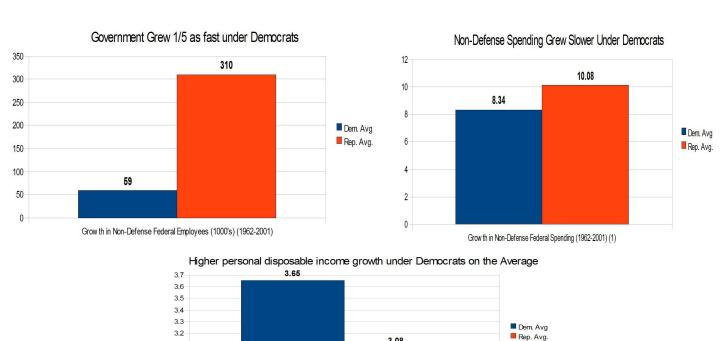
PART 2: Disposable Income, Employment Gains, Return on Capital, GDP Growth, Stock Market Returns ... ALL AVG **HIGHER under Democratic Administrations**

Disposable Income Employment Gains, GDP Growth, Return on Investments: Larger is Better

Democratic Presidents are considently better



PART 3: Federal Employee Growth, Federal Spending Growth, Disposable Income ALL BETTER under Democratic Admins



3.08

Real Disposable Personal Income Growth (1953-2001)

3.1 3 2.9 2.8 2.7